SIEMENS

Multiple Remote Bulb Holder Kit 808-517

Product Description

These installation instructions provide the necessary information for application and installation of the Remote Bulb Holder. This unit will provide a bulb holder for use with all bulbs where access to the inside of the air duct is not possible. An additional feature of the bulb holder is the ability to insert a test thermometer.

Contents

ltem	Description	Quantity
	No. 10 x 3/4 Sheet Metal Screw	3
	No. 10 x 1-1/2 Sheet Metal	3
	Screw	
1	Mounting Flange	1
2	Remote Bulb Holder	1
3	Gasket	1
4	Plug	1

Product Number

808-517

Specifications

Operating

	100% maximum
15-ind	ch w.c. (3.7 kPa) maximum
ature	220°F (105°C) maximum -40°F (-40°C) minimum
	ature 15-ind

Gasket	Neoprene
Plug	Rubber
Bulb Holder	Brass
Mounting Flange	Galvanized Steel

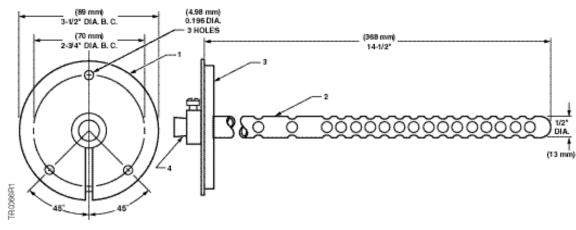
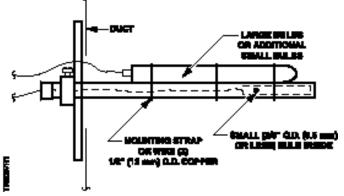


Figure 1.

Document No. 129-323 Installation Instructions September 30, 2009

Installation

Cut a two-inch (50 mm) diameter hole into the duct.



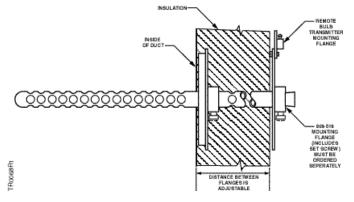


Figure 3. Mounting A Remote Bulb Transmitter on A Duct With Insulation on the Outside.

Figure 2.

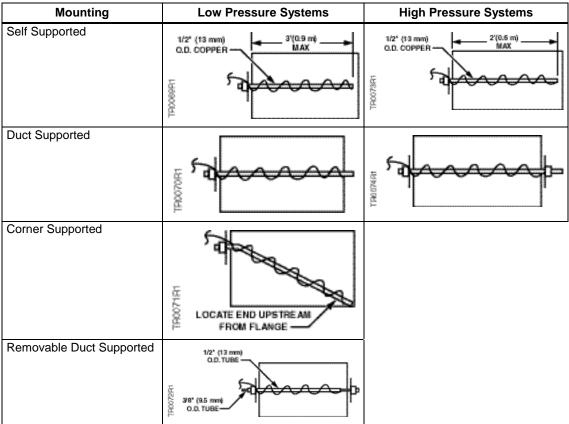


Table 1. Averaging Bulb Installations.

Information in this publication is based on current specifications. The company reserves the right to make changes in specifications and models as design improvements are introduced. Other product or company names mentioned herein may be the trademarks of their respective owners. © 2009 Siemens Industry, Inc.

Siemens Industry, Inc. Building Technologies Division 1000 Deerfield Parkway Buffalo Grove, IL 60089 + 1 847-215-1000 Your feedback is important to us. If you have comments about this document, please send them to <u>sbt_technical.editorus.sbt@sbt.siemens.com</u> Document No. 129-323 Printed in the U.S.A. Page 2 of 2